

Cloud-Based Data Processing

Distributed Data – Part 2

Jana Giceva



Reliable cloud application



- Identify workloads and usage requirements
 - e.g., availability, scalability, data consistency, disaster recovery
- Identify critical components and paths
- Establish availability metrics
 - mean time to recovery (MTTR) and mean time between failures (MTBF)
 - Use these to determine when to add redundancy and to determine the SLAs to customers
- Define the availability targets

Availability



Availability = uptime = fraction of time that a service is functioning correctly

- "two nines" = 99% up = down 3.7 days/year
- "three nines" = 99.9% up = down 8.8 hours/year
- "four nines" = 99.99% up = down 53 minutes/year
- "five nines" = 99.999% up = down 5.3 minutes/year

Service-Level Objective (SLO):

percentage of requests that need to return a correct response time within a specified timeout, as measured by the client over a certain period of time.

e.g., "99.9% of requests in a day get a response in 200 ms"

Service-Level Agreement (SLA): contract specifying some SLO, penalties for violation

Reliable cloud application II



- Do a failure mode analysis (FMA) identify the types of failures your application may experience and possible recovery strategies
- Create a redundancy plan based on the business needs and factors
- Design for scalability and use load-balancing to distribute requests
- Implement resiliency strategy
- Manage the data: store, back-up and replicate data
 - Choose the replication method
 - Document the failover and failback process
 - Plan for data recovery
- Efficient monitoring and fault-recovery



Fault-tolerance

Terminology



- Failure: system as a whole is not working
- **Fault:** some part of the system is not working
 - Node fault crash (crash-stop/crash-recovery), deviating from algorithm (Byzantine)
 - Network fault dropping or significantly delaying messages

Fault tolerance:

System as a whole continues working, despite faults. (some maximum number of faults assumed)

Single point of failure (SPOF):

node/network link whose fault leads to a failure

Failure detectors



Failure detector:

Algorithm that detects whether another node is faulty

Perfect failure detector:

labels a node as faulty if and only if it has crashed

Typical implementation for crash-stop/crash-recovery: send message, await response, label node as crashed if no reply within some timeout

- Problem: cannot tell the different between
 - a crashed node,
 - temporarily unresponsive node,
 - lost message and
 - delayed message

A reliable system from unreliable components



- No shared memory, but message passing over an unreliable network with variable delays
- System may suffer from partial failures
- Each process may experience unreliable processing pauses
- Machines have unreliable clocks
- The truth is defined by the majority → requires reaching a quorum.

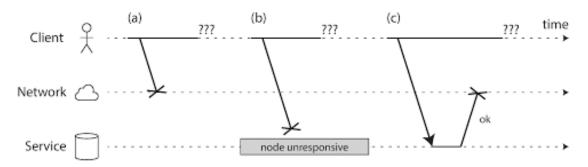


Unreliable networks and Models of distributed systems

Unreliable components (network)



- Datacenters internal networks are asynchronous:
 - Your request may be lost
 - Your request may be waiting in a queue and will be delivered later
 - The remote node may have failed



- The remote node may have temporarily stopped responding, but will start responding again later
- The remote node may have processed your request, but the response has been lost
- The remote node may have processed your request, but the response has been delayed
- Typical we handle these problems by sending a response message, but even that may be lost
- Supported with a timeout: when to give up on waiting and assume the response is not going to arrive.

Detecting faults



Need to automatically detect faulty nodes:

- A load balancer needs to stop sending requests to a node that is dead
- A distributed database with a single-leader replication, if the leader fails,
 one of the followers needs to be promoted to be a leader

Timeouts and unbounded delays

- How long should a timeout be?
 e.g., a short timeout detects faults faster, but can declare a node dead prematurely and cause a domino
- Challenge: asynchronous networks (with unbounded delivery delays) and
 lack of guarantee that each server can handle requests within some maximum time.

Network congestion and queuing

- The variability of packet delays is most often due to queueing
- Especially visible when the system is close to its maximum capacity

System models



When designing a distributed algorithm, we use a **system model** to specify our assumptions about what faults may occur.

- Capture assumptions in a system model consisting of:
 - Network behavior (e.g., message loss)
 - Node behavior (e.g., crashes)
 - Timing behavior (e.g., latency).
- There is a specific choice of models for each of these parts.

System model: network behavior



No network is perfectly reliable

- e.g., accidentally unplug the wrong cable, sharks and cows can cause damage and interruption to long-distance networks, or a network may be temporarily overloaded (e.g., by a DoS attack).
- Assume a bi-directional **point-to-point** communication between two nodes, with one of:
 - Reliable (perfect) links
 a message is received if and only if it is sent. Messages may be reordered.
 - Fair-loss links:
 a message may be lost, duplicated or reordered. By retrying, a message eventually gets through.
 - Arbitrary links (active adversary):
 a malicious adversary may interfere with messages (spy, modify, drop, spoor, replay).
- Network partition some links dropping / delaying all messages for an extended period of time.

System model: node behavior



Each node executes a specified algorithm, assuming one of the following:

- Crash-stop (fail-stop): a node is faulty if it crashes (at any moment). After crashing, it stops executing forever.
- Crash-recovery (fail-recovery): a node may crash at any moment, losing its in-memory state. It may resume executing, sometime later.
- Byzantine (fail-arbitrary): a node is faulty if it deviates from the algorithm. Faulty nodes may do anything, including crashing or malicious behavior.

A node that is not faulty, is called **correct.**

System model: synchrony (timing) assumptions



Assume one of the following for the network and nodes:

Synchronous:

message latency no greater than a known upper bound.

Nodes execute algorithm at a known speed.

Partially synchronous:

The system is asynchronous for some finite (but unknown) periods of time, synchronous otherwise.

Asynchronous:

Messages may be delayed arbitrarily. Nodes can pause execution arbitrarily. No timing guarantees at all.

Violations of synchrony in practice



- Networks usually have quite predictable latency, which can occasionally increase:
 - Message loss requiring retry
 - Congestion/contention causing queuing
 - Network/route reconfiguration
- Nodes usually execute code at a predictable speed, with occasional pauses:
 - OS scheduling issues (e.g., priority inversion)
 - Stop-the-world garbage collection pauses
 - Page faults, swap, thrashing
- Real time operating systems (RTOS) provide scheduling guarantees, but most distributed systems do not use RTOS.

System models summary



For each of the three parts, pick one:

- Network: reliable, fair-loss, or arbitrary
- Nodes: crash-stop, crash-recovery, or Byzantine
- Timing: synchronous, partially-synchronous, or asynchronous

This is the basis for any distributed algorithm. If your assumptions are wrong, all bets are off!



Unreliability of clocks

Clocks and time in distributed systems



Distributed systems often need to measure time, e.g.:

- Schedulers, timeouts, failure detectors, retry timers,
- Performance measurements, statistics, profiling
- Log files and databases: record when an event occurred
- Data with time-limited validity (e.g., cache entries)
- Determine order of events across several nodes

We distinguish two types of clocks:

- Physical clocks: count number of seconds elapsed
- Logical clocks: count events, e.g., messages sent

Physical clocks



- Quartz clocks (wristwatch, computer and phones, etc.) are cheap but not totally accurate.
- Quartz clock error: drift
 - One clock runs slightly faster, another slower
 - Drift is measured in parts per million (ppm).
 - 1 ppm = 1 microsecond/second = 86 ms/day = 32s/year
 - Most computer clocks correct within 50 ppm
- For greater accuracy, atomic clocks are use.
- Leap seconds to keep the UTC and TAI in sync (linked to the rotation of earth)
- Computers and time
 - Unix time: number of seconds since 1 January 1970 (epoch) not counting leap seconds
 - ISO 8601: year, month, day, hour, minute, second and timezone offset relative to UTC
- To be correct, software that works with timestamps needs to know about leap seconds.

Clock synchronization



- Computers track physical time/UTC with a quartz clock
- Due to clock drift, clock error gradually increases.
- Clock skew: difference between two clocks at a point in time
- Solution: periodically get the current time from a server that has a more accurate time source (atomic clock or GPS receiver)
- Protocols: Network Time Protocol (NTP), Precision Time Protocol (PTP)
 - Make multiple requests to the same server, use statistics to reduce error due to variations in network latency
 - Reduces clock skew to a few milliseconds in good network conditions.

Monotonic and time-of-day clocks



```
// BAD
long startTime = System.currentTimeMillis();
doSomething();
long endTime = System.currentTimeMillis();
long elapsedMillis = endTime - startTime;
// elapsedMillis may be negative!
```

← NTP client steps the clock during this

```
// GOOD
long startTime = System.nanoTime();
doSomething();
long endTime = System.nanoTime();
long elapsedNanos = endTime - startTime;
// elapsedNanos is always >= 0
```

Monotonic and time-of-day clocks



Time-of-day clock:

- Time since a fixed date (e.g., 1 January 1970 epoch)
- May suddenly move forwards or backwards (NTP stepping), subject to leap second adjustments
- Timestamps can be compared across nodes (if synced)
- Java: System.curretTimeMillis()
- Linus: clock_gettime(CLOCK_REALTIME)

Monotonic clock:

- Time since arbitrary point (e.g., when the machine booted up)
- Always moves forward at near constant speed
- Good for measuring elapsed time on a single node
- Java: System.nanoTime():
- Linux: clock_gettime(CLOCK_MONOTONIC)

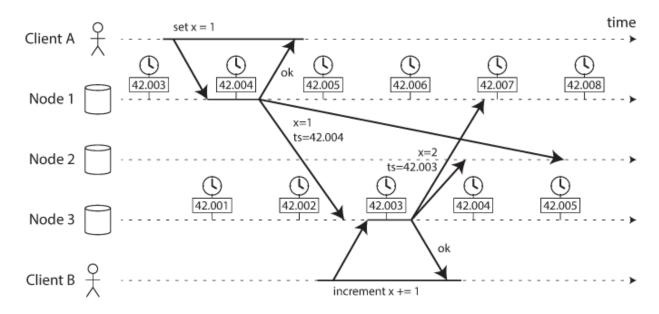
Clock readings should have a confidence interval TITT



- When getting the time from a server, the uncertainty is based on:
 - the expected quartz drift since your last sync,
 - the server's uncertainty,
 - and the network round-trip time to the server.
 - e.g., A system may be 90% confident that the time now is between 10.3 and 10.5 seconds past the minute.
- Most systems do not expose this uncertainty Notable exception: Google's TrueTime API, which explicitly reports the confidence interval on the local clock.
 - When you ask it for the current time, you get back two values [earliest, latest], which are the earliest possible and the latest possible timestamp.
 - Used in Spanner (to be covered in 2 weeks).

Ordering of messages





Logical vs. physical clocks



- Physical clock: count number of seconds elapsed
- Logical clock: count number of events occurred

Physical timestamps: useful for many things, but may be inconsistent with causality.

Logical clocks: designed to capture causal dependencies

$$(e_1 \rightarrow e_2) \xrightarrow{\text{yields}} (T(e_1) < T(e_2))$$

Distributed systems/algorithms typically cover two types of logical clocks:

- Lamport clocks
- Vector clocks

Vector clocks

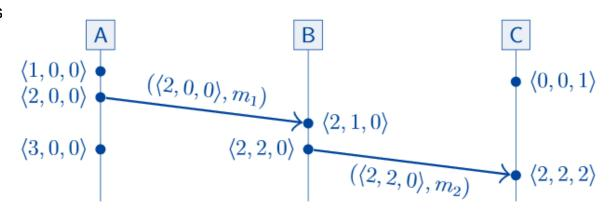


- When we want to detect concurrent events, we use vector clocks:
 - Assume n nodes in the system, $N = \langle N_1, N_2, ..., N_n \rangle$
 - Vector timestamp of event a is $V(a) = \langle t_1, t_2, ..., t_n \rangle$
 - $-t_i$, is number of events observed by node N_i
 - Each node has a current vector timestamp T
 - On event at node N_i , increment vector element T[i]
 - Attach current vector timestamp to each message
 - Recipient merges message vector into its logical vector

Vector clocks example



Assuming the vector of nodes is $N = \langle A, B, C \rangle$



- The vector timestamp of an event e represents a set of events, e and its causal dependencies: $\{e\} \cup \{a \mid a \rightarrow e\}$
- For example, $\langle 2,2,0 \rangle$ represents the first two events from A, the first two events from B, and no events from C

Majority decides the truth



- In a distributed system, the **truth** is defined by the majority
 - A single node cannot trust its own judgement of a situation
 - Many distributed algorithms rely on a quorum, i.e., voting among the nodes.
 - Including when to declare a node as dead
 - Quorums are especially important for our upcoming discussion on consensus (next week).



Broadcast protocols

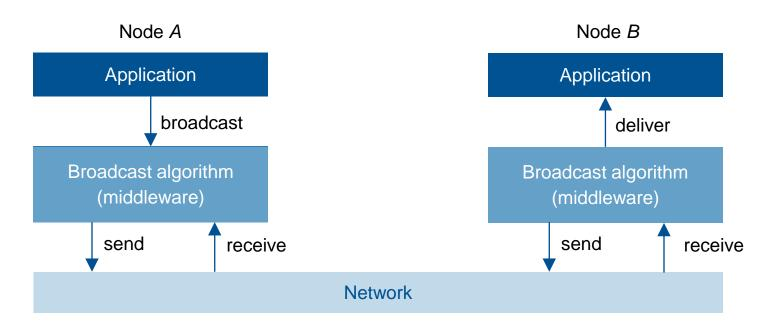
Broadcast protocols



- Broadcast (multicast) is a group communication:
 - One node sends message, all nodes in the group deliver it
 - Set of group members may be fixed (static) or dynamic
 - If one node is faulty, remaining group members carry on
- Build upon system models:
 - Can be **best-effort** (may drop messages) or **reliable** (non-faulty nodes deliver every message, by retransmitting dropped messages).
 - Asynchronous/partially synchronous timing model → no upper bound on message latency

Receiving versus delivering





- Assume network provides point-to-point send/receive.
- After broadcast algorithm receives a message from the network, it may buffer/queue it before delivering to the application.

Forms of reliable broadcast



FIFO broadcast

if m_1 and m_2 are broadcast by the same node, and broadcast $(m_1) \to$ broadcast (m_2) , then m_1 must be delivered before m_2

Causal broadcast

if broadcast $(m_1) \rightarrow$ broadcast (m_2) , then m_1 must be delivered before m_2

Total order broadcast

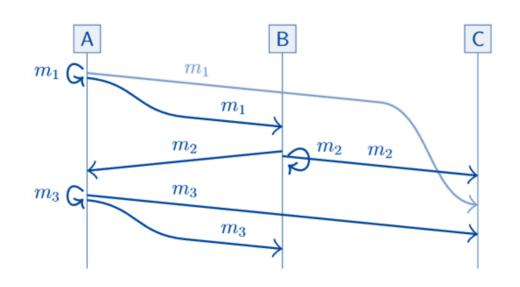
if m_1 is delivered before m_2 on one node, then m_1 must be delivered before m_2 on all nodes

FIFO-total order broadcast

combination of FIFO broadcast and total order broadcast

FIFO broadcast

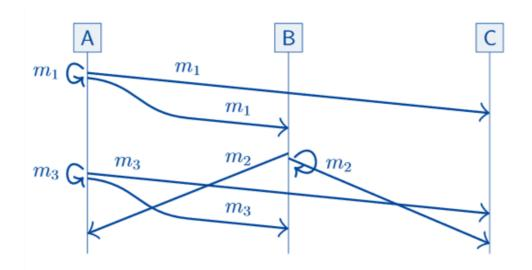




- Messages sent by the same node must be delivered in the order they were sent.
- Messages sent by different nodes can be delivered in any order.
- Valid orders: (m_2, m_1, m_3) or (m_1, m_2, m_3) or (m_1, m_3, m_2)

Causal broadcast

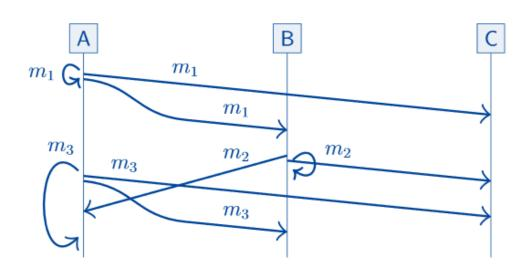




- Causally related messages must be delivered in causal order.
- Concurrent messages can be delivered in any order.
- Here: broadcast $(m_1) \rightarrow$ broadcast (m_2) and broadcast $(m_1) \rightarrow$ broadcast (m_3) \rightarrow valid orders are (m_1, m_2, m_3) or (m_1, m_3, m_2)

Total order broadcast





- All nodes must deliver messages in the same order here (m₁, m₂, m₃)
- This includes a node's delivery to itself.

Total order broadcast algorithms



Single leader approach:

- One node is designated as a leader
- To broadcast message, send it to the leader: leader broadcasts it via FIFO broadcast
- Problem: leader crashes → no more messages delivered
- Changing the leader safely is difficult

Logical clocks approach:

- Attach a vector timestamp to every message
- Deliver messages in total order of timestamps
- Problem: how do you know if you have seen all messages with timestamp <T?</p>
 - Need to use FIFO links and wait for message with timestamp >=T from every node.
- In both approaches a crash from a single node can stop all other nodes from being able to deliver messages.
- Need a fault-tolerant total order broadcast.

Replication using broadcast



- Last week's replication was "implemented" using the best-effort broadcast: a client broadcasts every read or write to all of the replicas, but the protocol is unreliable (requests may be lost) and provides no ordering guarantees.
- Replication with total order broadcast: every node delivers the same messages in the same order
- State machine replication (SMR):
 - FIFO-total order broadcast every update to all replicas
 - Replica delivers update message: apply it to own state
 - Applying an update is deterministic
 - Replica is a state machine:
 starts in a fixed initial state,
 goes through same sequence of state transitions in the same order
 - → all replicas end up in the same state

State machine replication



```
on request to perform update u do
   send u via FIFO-total order broadcast
end on

on delivering u through FIFO-total order broadcast do
   update state using arbitrary deterministic logic
end on
```

Closely related ideas:

- Serializable transactions (execute in delivery order)
- Blockchains, distributed ledgers, smart contracts

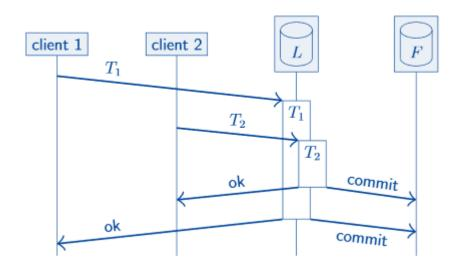
Limitations:

- Cannot update state immediately, have to wait for delivery through broadcast
- Need fault-tolerant total order broadcast (next week)!

Database leader replication



- Leader database replica, ensures total order broadcast.
- Follower F applies the transaction log in commit order.



Replication using causal (and weaker) broadcast TITT



- State machine replication uses (FIFO-) total order broadcast.
- Can we use weaker forms of broadcast too?
- If replica state updates are commutative, replicas can process updates in different orders and still end up in the same state.
- Updates f and g are commutative if f(g(x)) = g(f(x))

| broadcast | assumptions about state update function |
|-------------|--|
| Total order | Deterministic (SMR) |
| Causal | Deterministic, concurrent updates commute |
| Reliable | Deterministic, all updates commute |
| Best-effort | Deterministic, commutative, idempotent, tolerates message loss |

References



The material covered in this class is mainly based on:

- The book "Designing Data-Intensive Applications The Big Ideas Behind Reliable, Scalable, and Maintainable Systems" by Martin Kleppmann (Chapters 8 and part of 9) (link)
- Slides from "Distributed Systems" course from University of Cambridge (link)

Some information about application-level design were based on material from:

- Microsoft's Azure Application Architecture Guide
 - Design Reliable Applications (<u>link</u>)
 - Design for self-healing (<u>link</u>)